

WHEN WATER COUNTS



water meter

# triton

### triton

Multi jet technology

MID approval

Starting flow form 10 l/h

**Magnetic** transmission



Convertible into a Smart meter

Brass or composite manufactured

High accuracy R160H

Installation UO/DO

### Hydrodynamic design

Multi-jet technology ensures uniform distribution of load on the turbine Ithanks to the water inlet diffuser. The movement activates the magnetic transmission that will give the final reading of the volume.

### **MID** approval

Hidroconta's Triton water meter complies the metrological requirements based on Directive 2014/32/EU so they are normally used for the totalisation and control of domestic water consumption. At Hidroconta we carry out strict tests on the water meters to ensure their quality and accuracy.

### **Technical specifications**

- ✓ Turbine and dial in thermoplastic material.
- ✓ Vacuum dial to prevent condensation of water.
- Magnetic transmission protected against external magnetic fields.
- Inductive pulse output pre-equipment for a remote reading. Quick connection without stopping or dismantling the water meter.
- ✓ High mechanical and wear resistance .
- ✓ MID approval for potable water. MID 2014/32 / EU Directive.
- Straight sections are not necessary at the Hidrojet input or output UO-DO.

### **High protection**

Hidroconta's Triton water meters are designed to avoid external manipulation by magnetic fields. They have a special shielding that prevents any possible fraud in the transmission and therefore in the result of the reading.

### **Pre-equiped**

The dial of the meter has a pre-installation that allows the installation of a pulse emitter, without the need to stop the meter, this will give information on the reading.

# MID approval for drinking water Permanent flow rate MID approval for drinking water Representation of the provided states of the provi

Horizontal working range Maximum working pressure Installation conditions

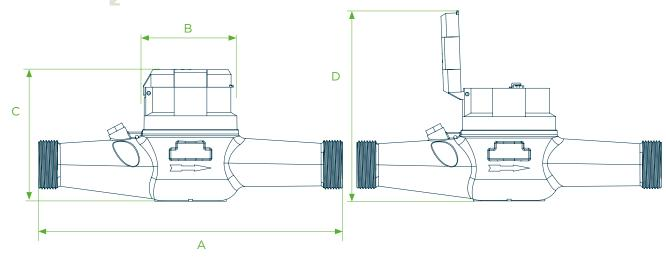
### triton

### Disassembly



Nº	DESCRIPTION	MATERIAL
1	Cover	ABS
2	Casing	ABS
3	Watchmaking	Assembly
4	Anti-fraud ring	Iron
5	Threaded ring	Stainless steel
6	Flat washer	PE
7	O-ring	NBR
8	Pressure plate	Composite
9	Propeller	Assembly
10	Distributor	Composite
11	Flat seal	NBR
12	Body	Copper alloy or composite
13	Filter	Nylon





CAL	IBRE	А	A (with fittings)	В	D	С	WEIGHT WITH FITTINGS	WEIGHT WITHOUT FITTINGS	THREADED CONNECTIONS	MATERIAL
mm	in			mm				Kg		
15	1/2"	165	258	79	165	110	0,99	0,82	G 3/4" BSP	Brass
15	1/2	165	258	79	165	105	0,52	0,47	G 3/4" BSP	Composite
20	3/4"	190	287	79	165	112	1,29	1,02	G 1" BSP	Brass
20	3/4	190	287	79	170	110	0,61	0,53	G 1" BSP	Composite
25	1"	260	378	79	165	113	2,23	1,75	G 1-1/4" BSP	Brass



CALI	BRE	PCS. PER BOX	DIMENSIONS PER BOX (CM)			GROSS WEIGHT	WATER METER MATERIAL
mm	in		Length	Width	Height	Kg	
	DN15 1/2"	1	17,5	10,0	11,2	1,04	Brass
DN1E		10	51,4	18,5	26,5	13,42	DIdSS
סואוט		1					Commonito
		10	51,4	18,5	26,5	7,04	Composite
		1	20,0	10,0	11,2	1,38	Brass
DN20	3/4"	10	52,9	21,4	27,8	16,88	DIdSS
DNZO	3/4	1					Composito
		10	52,9	21,4	27,8	7,98	Composite
DNOE	1"	1	26,5	9,0	12,0	2,00	Drace
DN25	1	10	56,5	27	15,4	14,12	Brass



Compatible with wired pulse output (ARCE).

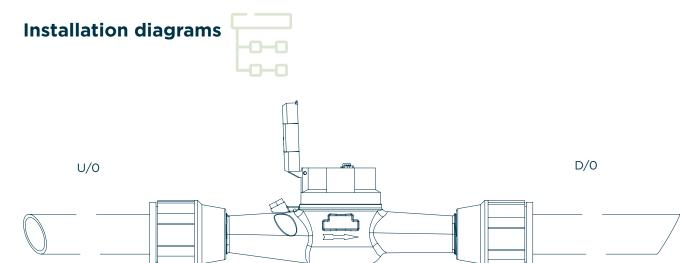
### **RELAY CHARACTERISTICS**

Pulse value	1 pulse 10L
Maximum resistance activated	5 Ω
Maximum load voltage	60 Vdc
Maximum load current	100 mA
Insulation voltage test	3750 Vrms





White = common. Blue = positive pulse. Red = negative pulse.



### Installation instructions

Water meters should always be operated full of water. A minimum pressure of 0.3 bar is recommended at the outlet of the meter to ensure that it is completely filled with water. Install at a lower level with respect to the slope of the rest of the pipe, in this way, the formation of air pockets inside the pipe will also be eliminated.

If there is air in the pipeline, air release valves must be fitted to avoid incorrect readings. If the water in the pipeline contains large suspended particles, an initial screening filter should be installed. Provide a shut-off valve upstream of the water meter to facilitate maintenance and/or repair of the meter.

Before installing a water meter in a new pipe, it is recommended to drain it to remove particles.

Do not force the water meter during installation, avoid tensile and torsion stresses, especially in the threaded connections.



### **Working conditions**

WATER TEMPERATURE RANGE

0,1 °C - 30 °C

MAXIMU	M PRESSURE
≤ 16 bar	For brass body
≤ 10 bar	For composite body

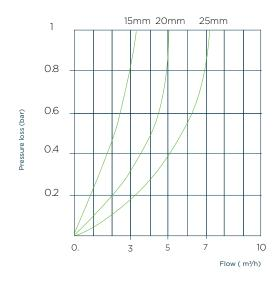
### Maximum permissible error

RANGE	ERROR (%)
$Q_1 \le Q \le Q_2$	± 5%
$Q_2 \leq Q \leq Q_4$	± 2%

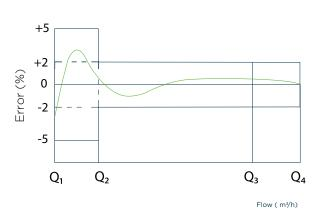
### **Technical specifications**

CAL	IBRE	$Q_4$	$Q_3$	$Q_2$	$Q_1$	STARTING FLOW RATE	MINIMUM READING	MAXIMUM READING	RATIO	MATERIAL
mm	in	m³,	/h	l,	/h	l/h	m	1 <sup>3</sup>		
15	1/2"	3,125	2,5	25	15,62	10	0,00005	99.999	R160H	Brass Composite
20	3/4"	5	4	40	25	10	0,00005	99.999	R160H	Brass
20	3/4	5	7	40	25	10	0,00003	33.333	KIOOTT	Composite
25	1"	7,875	6,3	63	39,3	10	0,00005	99.999	R160H	Brass

### **Pressure loss curve**



### Flow error curve





### **Automatic meter reading**

Adding the IRIS communications module to the water meter will enable automatic remote readings. IRIS devices allow mechanical meters to access the world of IoT communications. Its great versatility allows it to be integrated with a wide range of meters.

The IRIS communications module is integrated with the Demeter system. It supports the integration of a wide range of devices using various communication technologies to suit the needs of the installation.



<b>® NB</b> -IoT						
Belts	LTE NB2/B1/B2/B3/B3/B4/B5/B8/ B12/B13/ B17/B18/B19/ B20/B25/B28/B66/ B70/B85					
Transmission power	23 dBm +/-2dB					
Firmware Update	Via FOTA					

<b>M-Bus</b> ,₁)
868 MHz
OMS T1 and C1

	LoRaWAN	
Modulation	CSS	CSS
Frequency	EU868* ISM band	ISM band US915, AU915, AS923**/ ***
Power	14 dBm	20 dBm
Sensitivity	168 dBm	168 dBm
Bandwidth	125 kHz	125 kHz
LoRaWAN Configuration	SF12	SF12
Bidirectional	Yes/Half-duplex	Yes/Half-duplex
Encryption	AES128	AES128
Standardisation	LoRa-Alliance	LoRa-Alliance

	GPRS
	- Quad-band: GSM850, ESM900, DCS1800,
	PCS1900.
	- The module can search for these frequency
Frequency	bands automatically.
	- The frequency bands can be configured by
	AT command.
	- GSM Phase 2/2+ compliant
Transmission power	Class 4 (2W) on GSM850 and EGSM900 Class 1 (1 W) on DCS 1800 and PCS1900
Bidirectional	Yes/Half-duplex
SIM	MFF2 eSIM and nano SIM card supported

<b>★</b> sigfox								
Geographical availability	RC1*	RC2**	RC4***					
Modulation	BPSK	BPSK	BPSK					
Frequency	Tx Freq. : 868.13MHz Rx Freq : 869.525MHz	Tx Freq: 902.2MHz Rx Freq: 905.2MHz	Tx Freq : 920.8MHz Rx Freq : 922.3MHz					
Power	14 dBm (max) @600bps	+24dBm (max.) @600bps	+24dBm (max.) @600bps					
Sensitivity	-127dBm @600bps	-129dBm(min.) @600bps	-129dBm(min.) @600bps					
Bandwidth	100 Hz	100 Hz	100 Hz					
Bidirectional	Limited/Half- duplex	Limited/Half-duplex	Limited/Half- duplex					



### Reverse flow alarm:

Reverse flow detection. Only available for the inductive pulse version. Configuration adjusted by communications.

### Leakage alarm:

Detection of continuous consumption for a maximum period of time. Configuration adjusted by communications.

### Water meter stopped alarm:

The alarm is activated if no consumption is detected for a maximum period of time. Configuration adjusted by communications.

### **⚠** Under-dimensioned water meter alarm:

Detection of flow rate higher than the overload flow rate for a maximum period of time. Configuration adjusted by communications.

### Water meter tampering alarm (tampering):

The alarm is triggered in case the device is not mounted on the meter. Only available for the inductive pulse version. Optional upon request.

### Battery status alarm:

Various battery alarm levels are activated depending on the remaining battery life.



Operating profiles based on the recording consumption and communications records requirements:



- · Normal-24: Sending data every 24 hours and recording every hour.
- · Normal-8: Sending data every 8 hours and recording every hour.
- · Medium: Sending data every 12 hours and recording every 30 minutes.
- · Extreme: Sending data every 6 hours and recording every 15 minutes.

MODE	AUTONOMY	COMUNICATION	DATA HISTORY RECORD
Normal -24	12 years	24 h	1 h
Normal -8	TBD	8 h	1 h
Medium	TBD	12 h	30 min
Extreme	TBD	6 h	15 min

 $<sup>^{*}</sup>$  TBD (to be determined). 24 maximum storage and sending readings: each sending allows accumulating up to 24 values for each communication interval.





### 1. Which is the diference between dry dial, wet dial and semi-dry water meter dial?

On water meters with dry dial the reading mechanism (clock) is tightly separated from the wet chamber of the meter.

On Wet dial water meter the watch is totally immersed in the fluid.

For water meters with semi-dry dial, the reading mechanism is totally immersed in the fluid but the dial is partially separated and protected by a sealed capsule.

### 2. What are the ranges of measurement and precision?

The measuring range of the meters is determined by the Directive MID 2014/32 / UE establishing the ratio between the value of the permanent flow (Q3) and that of the minimum flow (Q1). The water meter can measure up to the maximum flow rate (Q4) for short periods of time without deterioration.

The maximum permissible error, positive or negative, in volumes between the transition flow (Q2) (included) and the overload flow (Q4) would be 2% with a water temperature 30 ° C.

The maximum permissible error, positive or negative, in volumes between the minimum flow rate (Q1) and the transition flow (Q2) (excluded) would be 5%.

### 3. The MID directive and its compliance

The MID Directive (2014/32 / EU Measuring Instruments Directive) is a directive of the European Union whose purpose is to harmonize the diferent aspects of Legal Metrology in the member states.

The most important aspect of this directive is that equipment in possession of a MID certificate can be used in the EU.

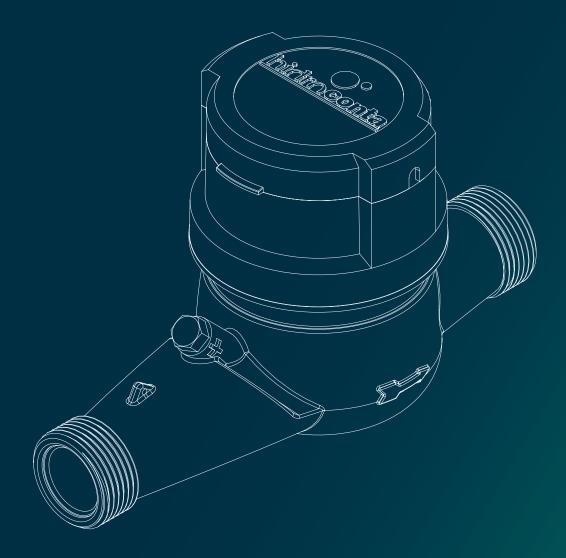
### 4. How should the multijet water meters be installed?

HIDROCONTA multijet water meter do not require special installation conditions.

If you have any doubt about the installation of these equipments, it is recommended to follow the instructions indicated in the technical data sheet of the product.



### WHEN WATER COUNTS



## water meter triton

Ctra. Sta Catalina, 60 Murcia (30012) España T: +34 968 26 77 88





Hidroconta disclaims liability for errors in the information contained in this document, which is subject to change without notice. All rights reserved. Copyright. 2023 HIDROCONTA